

THE MURRAY

DIFFERENCE


Shut the gate mate



MURRAY **GATES**

Made in Australia

100% Australian Owned & Operated



Notched welding

- Fitted & shaped for extra strength
- Cleaner, stronger welds for longer service life

The real

HEAVYWEIGHTS

in Aussie-made gates

- Tight 150 x 100mm aperture x 5mm wire on Murray-standard gates
- Super-tight horse mesh gates 50 x 100mm aperture x 5mm wire
- More wire, more weight





- Made in Australia
- Pipe is hot-dip galvanised inside and out to AS1074
- Mesh cut-outs designed to accommodate gate fittings - no fiddly cuts required
- Available in 1ft (0.3m) increments up to 20ft (6m)
- "Shut the gate mate!" sign (included on all gates)

Murray gates are available in sizes from 3ft and in a range of styles Custom gates available, lead times apply.











IIERTICAL UPRIGHT





Shut the gate mate









Made in Australia

100% Australian Owned & Operated

Murray Vertical Upright, N Stay, V Stay and M Stay gates are manufactured at our Albury Manufacturing facility in regional Australia and feature:

- 5mm pre-galvanised wire mesh
- Tight 150mm x 100mm aperture
- 350 grade high tensile 25NB pipe
- All pipe is 2mm thick and hot-dip galvanised inside and out
- Fully welded notched joints to resist cracking
- 'N' Stays available in matching left & right pairs
- 1170mm high
- Murray 'Shut the Gate Mate' sign

Pipe is hot-dipped galvanised to Australian Standards. Available in "I", "II", "III" and "IIII" stays, as well as in "N", "V" and "M" stays, depending on gate length.

Code	Stay Type	Weight (kg)	Code	Stay Type	Weight (kg)	Nominal mm (ft)	Actual (mm)	Mesh (mm)
FARM	GATE	s						
AMS03	-	9	-	-	-	915 (3'0")	865	150x100x5
AMS04	-	11	-	-	-	1220 (4'0")	1170	150x100x5
AMS05	"I"	14	-	-	-	1525 (5'0")	1475	150x100x5
AMS06	"I"	16	-	-	-	1830 (6'0")	1780	150x100x5
AMS07	"I"	18	-	-	-	2135 (7'0")	2085	150x100x5
AMS08	"I"	19	AVG08	"V"	22	2440 (8'0")	2390	150x100x5
AMS09	"I"	21	AVG09	"V"	24	2745 (9'0")	2695	150x100x5
AMS10	"I"	23	ANS10	"N"	27	3050 (10'0")	3000	150x100x5
AMS11	"I"	25	ANS11	"N"	29	3350 (11'0")	3300	150x100x5
AMS12	"I"	27	ANS12	"N"	31	3660 (12'0")	3610	150x100x5
AMSD2	"II"	29	-	-	-	3660 (12'0")	3610	150x100x5
AMS13	"II"	31	ANS13	"N"	33	3960 (13'0")	3910	150x100x5
AMS14	"II"	32	ANS14	"N"	36	4270 (14'0")	4220	150x100x5
AMS15	"III"	36	ANS15	"N"	38	4570 (15'0")	4520	150x100x5
AMS16	"III"	38	ANS16	"N"	40	4880 (16'0")	4830	150x100x5
AMS18	"III"	40	ANS18	"N"	42	5484 (18'0")	5434	150x100x5
AMS20	"IIII"	43	ANS20	"M"	45	6095 (20'0")	6045	150x100x5

Nominal Size is the recommended gate opening

'N' STA GATES

5_{mm} wire

Shut the gate mate!

Tight Aperture 150 x 100

Shut the

Made in Australia

100% Australian Owned & Operated



- 5 -







Murray XHD Gates are manufactured at our Albury Manufacturing facility in regional Australia and feature:

- 5mm pre-galvanised wire mesh
- Tight 150mm x 100mm aperture
- 350 grade high tensile 32NB pipe frame
- Pipe frame is 2.6mm thick and hot-dip galvanised inside and out
- Fully welded notched joints to resist cracking
- 1170mm high
- Murray 'Shut the Gate Mate' sign



Upright gates available with a crossbar for extra strength. XHD gates also available in

"N" Stay configuration



3050 (10'0") 3000 33kg 3660 (12'0") 3610 25NB 150x100x5 AXN14 4220 47kg 4270 (14'0") 32NB 25NB 150x100x5 "N" AXN16 4880 (16'0") 4830 "N" 32NB 25NB 150x100x5 53ka XHD U AXB08 2390 32NB 150x100x5 AXB10 3050 (10'0") 3000 36kg 32NB 32NB 150x100x5 42kg AXB12 3660 (12'0") 3610 32NB 150x100x5 32NB AXB14 4270 (14'0") 4220 50kg 32NB 32NB 150x100x5 32NB

Nominal Size is the recommended gate opening

Made in Australia

100% Australian Owned & Operated

HORSE II ESTAGATES

Murray Horse Mesh Gates are manufactured at our Albury Manufacturing facility in regional Australia and feature:

- 5mm pre-galvanised wire mesh
- Super-tight 50mm x 100mm aperture
- 350 grade high tensile 25NB pipe
- All pipe is 2mm thick and hot-dip galvanised inside and out
- Fully welded notched joints to resist cracking
- 1170mm high
- Murray 'Shut the Gate Mate' sign

Code	Nominal mm (ft)	Actual (mm)	Weight	Stay Type	Mesh (mm)
HORSE	MESH FARM GAT	TES - UPRI	GHT		
AHI03	915 (3'0")	865	5kg	-	100x50x5
AHI04	1220 (4'0")	1170	6kg	-	100x50x5
AHI06	1830 (6'0")	1780	9kg	"I"	100x50x5
AHI08	2440 (8'0")	2390	12kg	"I"	100x50x5
AHI10	3050 (10'0")	3000	15kg	"I"	100x50x5
AHI12	3660 (12'0")	3610	18kg	"I"	100x50x5
AHI14	4270 (14'0")	4220	22kg	"II"	100x50x5
AHI16	4880 (16'0")	4830	25kg	"III"	100x50x5

Tight **Aperture** 50x100



Made in Australia

100% Australian Owned & Operated





BALLIMORE









Murray Ballimore Gates are manufactured at our Albury Manufacturing facility in regional Australia and feature:

- Full length 25NB top bar with double "I" Stay top
- Significantly more robust and visually more appealing gate
- 5mm pre-galvanised wire mesh
- 350 grade high tensile 25NB pipe
- All pipe is 2mm thick and hot-dip galvanised inside and out
- Fully welded notched joints to resist cracking
- 1170mm high
- Murray 'Shut the Gate Mate' sign



Code	Nominal mm (ft)	Actual (mm)	Stay Type	Weight	Mesh (mm)
BALLIM	ORE FARM GATI	ES			
ABA10	3050 (10')	3000	"I"	27kg	150x100x5
ABA12	3660 (12')	3610	"II"	31kg	150x100x5
ABA14	4270 (14')	4220	"II"	36kg	150x100x5
ABA16	4880 (16')	4830	"III"	40kg	150x100x5

FERAL GATES



- 1660mm high
- Tight 150mm x 100mm aperture (upper mesh)
- Super-tight 50mm x 100mm aperture (base mesh)
- 5mm pre-galvanised wire mesh
- 350 grade high tensile 25NB pipe
- All pipe is 2mm thick and hot-dip galvanised inside and out
- Fully-welded notched joints to resist cracking
- Murray 'Shut the Gate Mate' sign



100		LIES PRO PELSO
1000	THE RESERVE AND ADDRESS OF THE PARTY AND ADDRE	
	+++	

Code FERAL	Nominal mm (ft) "I" STAY FA	Actual (mm) RM GATE	Stay Type S	Weight	Upper Mesh / Base Mesh (mm)
13012	3660 (12')	3610	"I"	52kg	150x100x5 / 50x100x5
13014	4270 (14')	4220	"II"	62kg	150x100x5 / 50x100x5

Made in Australia

100% Australian Owned & Operated



Scan for more information

MURRAY RANGE

Complete your fence with premium fencing products from the Murray range.





STIFF STAY® FENCING

FARM, HORSE & EXCLUSION

HEAVILY & STANDARD GALVANISED

HINGED JOINT

GALVANISED TO AS4534






BARBED WIRE

HIGH TENSILE & IOWA

FENCI WIRE

HEAVILY & STANDARD GALVANISED





TREE GUARDS GALVANISED

WELDED MESH

YARD MESH

PREMIUM GRADE WIRE





Scan for more information



GATE FITTINGS

A wide range of galvanised steel gate fitting sets, all the components included. Hang everything from small pedestrian gates to the largest farm gates.

Available in Drop Latch and Ring Latch:

FG1 General Purpose Pack

- Screw-in 12mm latch and catch (ring latch only)
- Top through-post strap 16mm x 300mm thread length including backing plate
- Screw-in bottom gudgeon

FG2 Economy Pack

- Screw-in 12mm latch and catch
- Top strap assembly
- Screw-in 20mm bottom gudgeon

FG4 Heavy Duty Long Pack

- Screw-in 12mm latch and catch
- Top through-post strap 16mm x 400mm thread length including backing plate
- Bottom through-post gudgeon 16mm x 400mm thread length (all nuts and washers included)

FG9 Heavy Duty Pack

- Screw-in 12mm latch and catch
- Top through-post strap 16mm x 300mm thread length including backing plate
- Bottom through-post gudgeon 16mm x 300mm thread length (all nuts and washers included)

FG15 Multi-Fit Pack

- Screw-in 12mm latch and catch
- Top strap assembly
- Screw-in / weld-on bottom gudgeon

FG20 Collared Pack (WA only)

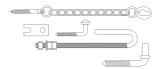
- Screw-in 12mm latch and catch
- Top and bottom through-post hinge assemblies
- 20mm x 400mm thread length with U-shaped hinge (all nuts and washers included)

Ring Latch Code	Drop Latch Code	Product	Pack	Carton Qty	Weight
GATE	FITTING	SET - RING LATCH & DF	ROP LATO	CH	
13801	-	General Purpose Pack	FG1	5	1.9kg
13802	13822	Economy Pack	FG2	10	1.6kg
13804	13824	Heavy Duty Long Pack	FG4	5	2.6kg
13809	13829	Heavy Duty Pack	FG9	5	2.5kg
13815	13825	Multi-Fit Pack	FG15	10	1.3kg
13821	13820	Collared Gates (WA only)	FG20	5	2.6kg

Ring Latch

FG1 - 13801





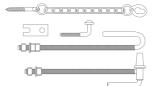
FG2 - 13802





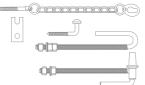
FG4 - 13804





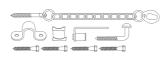
FG9 - 13809





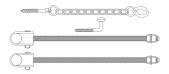
FG15 - 13815





FG20 - 13821





Drop Latch

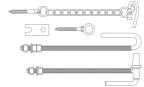
FG2 - 13822





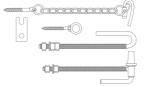
FG4 - 13824





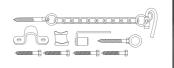
FG9 - 13829





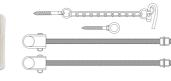
FG15 - 13825





FG20 - 13820

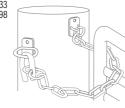




Individual Fittings

Latches

- 13830 - 13833



Strap & Gudgeon



Weld-On Pins & Sleeves





Double Gate Bow - 13850

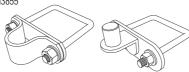


Bolt-on Double Gate Latch - 13892



Specialty Gate Fittings

End Assembly Top Strap & Gudgeon - 13855



End Assembly Drop Latch & Eyelet - 13856



INDIVIDUAL FITTINGS

Galvanised steel screw-in and weld-on gate fittings.

Latches

Screw-on available in drop and ring types.
Weld-on drop latch suitable for square or round posts.
Can be screw-fixed. Low profile safer for animals.

Strap and Gudgeon

Top strap screw-in type.
WG34 gudgeon weld-on type.
G13 gudgeon features long plate - weld-on or screw-in.

Weld-On Pins and Sleeves

Featuring pin-lock hole for added peace of mind where needed. Simply weld into place.
Each packs contains 2 pairs (2 x pins and 2 x sleeves)

Double Gate Bow

Self-locating latch for double end gates. Suits 25NB gates.

Bolt-on Double Gate Latch

Robust fitting suitable for securing 25NB double gates. No need for screwing or welding; just position the latch on the gate frame and tighten the bolt to attach.

Code	Product	Туре
INDIVI	DUAL FITTINGS	
13830	Ring Latch & Catch	Screw
13833	Drop Latch & Eyelet	Screw
13862	Top Strap 25mm S3	Screw / Weld-on
13873	Gudgeon 25mm G13	Screw / Weld-on
13875	Gudgeon 25mm WG34	Weld-on
13895	Pins & Sleeves 27mm	Weld-on
13896	Pins & Sleeves 20mm	Weld-on
13897	Pins & Sleeves 16mm	Weld-on
13898	Drop Latch	Weld-on
DOUBI	LE GATE BOW	
13850	Double Gate Bow	Screw
BOLT-0	ON DOUBLE GATE LATCH	
13892	Bolt-on Double Gate Latch 0.7kg	-

SPECIALTY GATE FITTINGS

End Assembly Gate Fittings

Designed for the Stockpost Square Anchor Post, the fittings attach around the anchor post with no screwing or welding required.

Top strap & gudgeon pack to hinge the gate; drop latch pack to lock the gate.

Product	Carton Qty	Weight
ALTY GATE FITTING SETS		
End Assembly Top Strap & Gudgeon	5	1.5kg
End Assembly Drop Latch & Eyelet	5	0.8kg
	ALTY GATE FITTING SETS End Assembly Top Strap & Gudgeon	Product Qty ALTY GATE FITTING SETS End Assembly Top Strap & Gudgeon 5



- 11 -







Whites Group Pty Ltd

ABN 25 001 845 478

SYDNEY

5 Dolerite Way, Pemulwuy, NSW 2145 ALBURY

109 Boronia Rd, Albury, NSW 2640 BRISBANE

U4, 15 Seeana Place, Heathwood, OLD 4110 **MELBOURNE**

64 Colemans Rd, Dandenong South, VIC 3175 TOWNSVILLE

13 Crocodile Cres, Mount St John, QLD 4818 PERTH

53 Collopy Rd, Perth Airport, WA 6105 ADELAIDE

18 Bradford Way, Cavan, SA 5094

Enquiries: **1300 559 732** Fax: 1300 559 762 Email: **info@whitesrural.com.au**Specifications referred to in this publication are subject to change,
variation and/or improvement without notice.

For the most up-to-date details on all our rural products, visit our website at www.whitesrural.com.au

[®] WHITES RURAL and STIFF STAY are registered trademarks of Whites Group Pty Ltd
™MURRAY is a trademark of Whites Group Pty Ltd